
PRODUCT SPECIFICATIONS

THERMAL BLANKETS FOR CAT 793D (3516B)











Non-itch silica



Quick-fit springs



Essential for fire mitigation



THERMAL BLANKETS FOR **FOR CAT 793D**

Aletek's thermal blankets reduce the surface temperature of engine components to reduce the risk of fire. Our blankets for Cat 793D are tailor-made to reduce the risk of burns and mitigate engine fires.

- Essential for fire mitigation on Cat mobile mining equipment
- · Worker safety and protection of your investment in people
- · Less engine fires, site shutdowns and insurance premiums
- Quick-fit springs are pre-fitted for faster installs and perfect tension
- Lobster-back design for superior fitment on pipe bend sections
- · Designed from 3D scans



Thermal blankets are integral for effective fire mitigation in engine bays



Faster and easier installs backed by superior product design



Decrease outer surface temperatures for reduced fire risk and ignition hazards



GLOBAL HEAD QUARTERS

Queensland, Australia T 1300 886 628 sales@aletek.com.au www.aletek.com.au

AUSTRALIA

New South Wales Queensland Victoria Western Australia

USA

Arizona California Utah

STH AMERICA

Chile Colombia Peru


INDONESIA


Kalimantan



PRODUCT SPECIFICATIONS

THERMAL BLANKETS FOR CAT 793D (3516B)







Part No.	143-131 (Group)
Safety	Heat insulation and lower surface temps
Design Features	Manifold to turbo collar removes gaps





Part No.	116-029 (Group)
Safety	Place oil line outside turbo blanket
Design Features	Sewn collars (turbo to engine pipe)





Part No.	120-030 (Group)		
Safety	Tailor-made for maximum coverage		
Design Features	Reinforced edge for bracket-holes		



4 ENGINE PIPE BLANKETS

Part No.	142-794 (Group)
Safety	Fish scale design so liquids/fluid/debris can run off
Design Features	Quick-fit springs for install and removal



EXHAUST PARTS FOR CAT 793D

Integration	Direct-fit replacement
Specifications	2mm steel, powder- coated finish
Compatibility	Components interchange with OEM
Muffler P/N	209-381 (each)
Engine Pipe P/N	1A 228-129 1B 276-576
	1 211-222 1 210-496
Bellows & Clamps	See exhausts tech sheet
Install Hardware	See drawing ALE-074